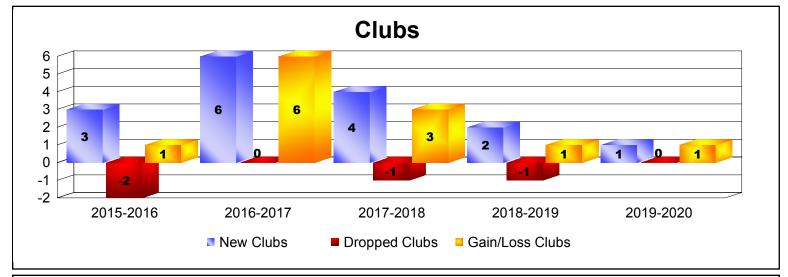
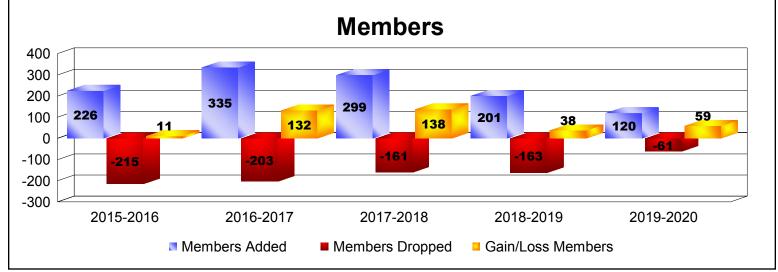
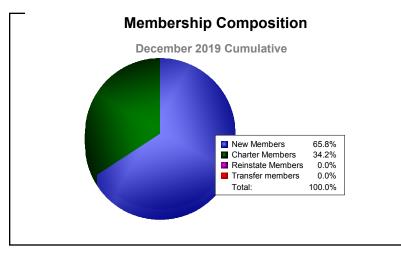
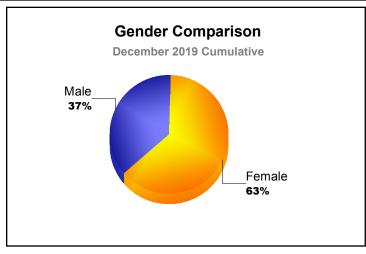
District E 3 As of December 2019 Cumulative

| Year | New Clubs | Dropped Clubs | Gain/ Loss Clubs | New Members | Charter Members | Reinstate Members | Transfer Members | Total Member Added | Total Members Dropped | Gain/ Loss Members |
|-----------|--------------|------------------|------------------------|----------------|--------------------|----------------------|---------------------|--------------------------|-----------------------------|--------------------------|
| 2015-2016 | 3 | -2 | 1 | 148 | 73 | 3 | 2 | 226 | -215 | 11 |
| 2016-2017 | 6 | 0 | 6 | 178 | 142 | 0 | 15 | 335 | -203 | 132 |
| 2017-2018 | 4 | -1 | 3 | 197 | 99 | 0 | 3 | 299 | -161 | 138 |
| 2018-2019 | 2 | -1 | 1 | 147 | 49 | 0 | 5 | 201 | -163 | 38 |
| 2019-2020 | 1 | 0 | 1 | 79 | 41 | 0 | 0 | 120 | -61 | 59 |
| Average | 3 | -1 | 2 | 150 | 81 | 1 | 5 | 236 | -161 | 76 |









MBR0065 Page 1 of 1 1/6/2020 4:35:50AM